

# FEI Dressage and FEI Para Dressage Guidelines for Use of Tack, Equipment and Dress





Last Update: 19 July 2022

# Table of Contents

Bridle / Nosebands / Reins	4
Bits	17
Ear Hoods and fly masks	35
Saddle and Stirrups	
Spurs	41
Other	44



This document is to be read in conjunction with the FEI Dressage Rules and FEI Para Dressage Rules, current versions. In case of any discrepancies, **the FEI Dressage/Para Dressage Rules will prevail**.

This list is a non-exhaustive list of frequently asked questions about Equipment.

### Rules reference:

FEI Dressage Rules FEI Para Dressage Rules



Topics Use permitted

### Bridle / Nosebands / Reins

All items of saddlery used must align with the FEI Dressage Rules articles 427 and 428 or FEI Para Dressage Rules articles 8427 and 8428.

#### The bit can be attached to the reins and cheek pieces only

#### Noseband check:

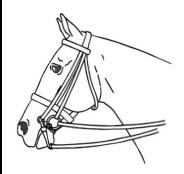
#### Dressage Rules art 428.2.1.5 / Para Dressage Rules art 8428.1.2.9:

At any level of competition, a noseband may never be so tightly fixed that it causes harm to the horse and must be checked as per the Stewards Manual noseband protocol. If it happens again the rider should receive a yellow card for not following the instruction of the steward.

### Stewards Manual Dressage Annex IX / Stewards Manual Para Dressage Annex V

In case of an apparent overtightened noseband during the horse's warm-up, the appointed tack control steward is entitled to conduct the check also during the warm-up and, in case of the noseband being overtightened, ask the athlete to loosen the noseband. The noseband of the horse will be checked again by the same steward after the horse has finished the test. If the noseband is still too tight after the second check, the Chief Steward will give a Yellow Warning Card to the athlete.

#### **Double Bridle**



A double briddle uses a cavesson noseband, a bridoon, a curb and a curb chain.

#### **Dressate Rules Art 428.2.2:**

It is required at CDI/CDIO3\*/4\*/5\*/U25, CDI-Ws and Championships/Games (except Ponies, Children, Juniors and Young Riders) 2.2.1 A snaffle bridle or double bridle is allowed in CDI1\* and 2\*, CDIO2\*, CDIJ, CDIOJ, CDIY, CDIOY, CDIAm and CDIYH for seven (7) year old Horses and Junior and Young Rider Championships.

2.2.2 – not allowed for CDIP/Ch, CDIOP/Ch, Ponies and Children Championships, CDIYH for five (5) and six (6) year old Horses, and as marked on test sheets

Para Dressage Rules Art. 8428.1.2

Double bridle is optional

### Dressage\*(see note)



#### Para Dressage



Snaffle Bridle (with Cavesson noseband)	Dressage Rules art. 8428.2.2 2.2.1 A snaffle bridle or double bridle is allowed in CDI1* and 2*, CDIO2*, CDIJ, CDIOJ, CDIY, CDIOY, CDIAm and CDIYH for seven (7) year old Horses and Junior and Young Rider Championships. 2.2.2 For CDIP/Ch, CDIOP/Ch, Ponies and Children Championships, CDIYH for five (5) and six (6) year old Horses, and as marked on test sheets, a snaffle bridle is to be used.  Para Dressage Rules Art. 8428.1.2 Snaffle bridle is optional	*dependant on Event  Para Dressage
Dropped Noseband	Pressage:  *This noseband is allowed for Events where a snaffle bridle is allowed  Dressage Rules art. 8428.2.2.3  Para Dressage Rules Art. 8428.1.2.8	*dependant on Event  Para Dressage
Flash Strap	Dressage:  *This noseband is allowed for Events where a snaffle bridle is allowed  Dressage Rules art. 8428.2.2.3  Para Dressage Rules Art. 8428.1.2.8	*dependant on Event  Para Dressage

Crossed/Mexican/Grad	ckle Noseband	<ul> <li>Dressage:</li> <li>*This noseband is allowed for Events where a snaffle bridle is allowed</li> <li>Dressage Rules art. 8428.2.2.3</li> <li>Para Dressage Rules Art. 8428.1.2.8</li> </ul>	*dependant on Event  Para Dressage
Combined Noseband		Dressage: *This noseband is allowed for Events where a snaffle bridle is allowed  Dressage Rules art. 8428.2.2.3 Para Dressage Rules Art. 8428.1.2.8	*dependant on Event  Para Dressage
Micklem Style Bridle		Dressage: *This noseband is allowed for Events where a snaffle bridle is allowed  In the case of the Micklem bridle, Stewards will have to assess if the upper strap is sufficiently maintaining the bridle in place and can be considered as a throat lash, please see below.  Dressage Rules art. 8428.2.2.3 Para Dressage Rules Art. 8428.1.2.8	*dependant on Event  Para Dressage



Micklem Style Bridle	The upper strap can be considered as a throat lash if it is correctly fitted  Dressage Rules art. 8428.2.2.3 Para Dressage Rules Art. 8428.1.2.8	*dependant on Event  Para Dressage
Micklem Style Bridle	The upper strap is too low to be considered a throat lash.  Dressage Rules art. 8428.2.1.3 Para Dressage Rules Art. 8428.1.2.4	Dressage Para Dressage
Micklem Bridle with clips	Dressage and Para Dressage: no clips allowed on the Micklem bridles in ANY material as it is considered a gadget Dressage Rules art 428.5	Dressage  Para Dressage

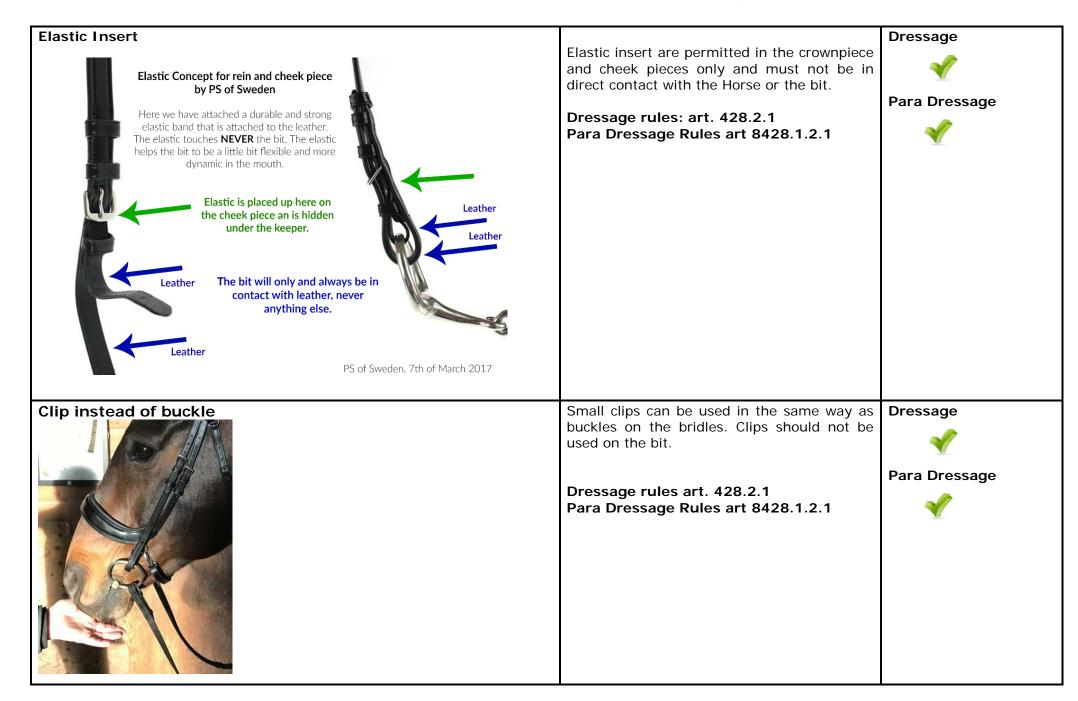


High Jump Briddle		Dressage *
	bridle.  Dressage: *This noseband is allowed for Events where a snaffle bridle is allowed  Dressage Rules art. 428.2.2.3 Para Dressage Rules art. 8428.1.2.8	*dependant on Event  Para Dressage
Monarch Bridle	Allowed as it is a variation of the Micklem bridle.  Dressage:  *This noseband is allowed for Events where a snaffle bridle is allowed  Dressage Rules art. 428.2.2.3 Para Dressage Rules art. 8428.1.2.8	The state of the s
Variation of Micklem without a complete noseband	Dressage and Para Dressage: Not included in the list of permitted nosebands as it is a variant of a micklem but without a complete noseband so would have a different effect on the horse.  Dressage Rules art. 428.2.2.3 Para Dressage Rules art. 8428.1.2.8	Dressage Para Dressage



Mixed Noseband	Dressage and Para Dressage: Not included in the list of permitted nosebands for Dressage as mix of cavesson and drop noseband.  Dressage Rules art. 428.2.2.3 Para Dressage Rules art. 8428.1.2.8	Dressage  Para Dressage
Noseband with metal sliding system attached to cheek piece	Except for buckles and padding the headstall and noseband must be entirely of leather or leather-like material.  Dressage Rules art 428.2.1 Para Dressage Rules art 8428.1.2.1	Dressage  Para Dressage
Head Piece with flexible central section	Dressage Rules art. 428.2.1.2 Para Dressage Rules art. 8428.1.2.3	Dressage  Para Dressage
Articulated attachment (eg "Oring" Flexible central section  Side-pieces  Headpiece overview - diag	A	vala Diessage








Browband		Dressage
	Browband with decoration on top of leather and browband with decoration only (except where parts that attach to the crownpiece or headstall) are allowed  Dressage rules art. 428.2.1.1  Para Dressage Rules art 8428.1.2.2	Para Dressage
Bridle with double throatlash	Not allowed as not included in the list of permitted bridles	Dressage
	Dressage rules art. 428.2.1.3 and Annex 11 Para Dressage Rules art 8428.1.2.4 and Annex 11	Para Dressage
Blinkers	Dressage and Para Dressage: Any form of blinkers are considered as gadgets and therefore not allowed  Dressage Rules art 428.5 Para Dressage art 8428.1.2.6	Dressage  Para Dressage



Tongue Stron	Τ	Drocoomo
Tongue Strap	Not allowed, as the lower flat strap places restraint on the tongue.  Dressage rules art. 428.3 Para Dressage Rules art 8428.1.3	Para Dressage
Leather or leather-like reins	Reins must not be made from rope or rope-like material.  Dressage Rules art 428.2.1.4 Para Dressage Rules art 8428.1.2.5	Dressage  Para Dressage
Nylon/Cotton/Synthetic material reins	Reins must not be made from rope or rope-like material.  Dressage Rules art 428.2.1.4 Para Dressage Rules art 8428.1.2.5	Dressage Para Dressage







Laced or notched reins	Reins must not be made from rope or rope-like material.  Dressage Rules art 428.2.1.4 Para Dressage Rules art 8428.1.2.5	Dressage Para Dressage
Reins with hand stoppers	Dressage: any type of big hand stoppers are not allowed as it is considered as a gadget  Para Dressage: knotted reins or stoppers are considered a standard compensating aid. Please see the rules for number and size of knots/stops.  Dressage Rules art 428.2.1.4 Para Dressage Rules art 8428.2.4.5	Dressage Para Dressage *Please see note
Rope Reins	Reins must not be made from rope or rope-like material.  Dressage Rules art 428.2.1.4 Para Dressage Rules art 8428.1.2.5	Dressage Para Dressage



### Rein Attachments





A rein is a continuous, uninterrupted strap or line from the bit to the hand. Rein additions or attachments are not allowed.

Dressage Rules art 428.2.1.4 Para Dressage Rules art 8428.1.2.5

### Dressage



Para Dressage





### **Bits**

Diameter of bits

The diameter of the mouthpiece is measured adjacent to the rings or the cheeks of the mouthpiece (Dressage Rules art 428.3, Para Dressage Rules art 8428.1.3)

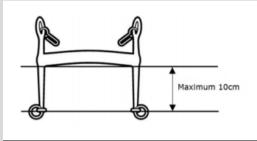
Curb – minimum diameter to be twelve millimetres (12mm)

Bridoons – minimum diameter to be ten millimetres (10mm)

Snaffles – minimum diameter to be twelve millimetres (12mm) for horses and ten millimetres (10mm) for ponies

Note: The diameter should not be measured systematically but in case of doubt

• Curb Lever Arm (Dressage Rules art 428.3.3.1, Para Dressage Rules art 8428.1.3.3.1)
The length of the lever arm below the mouthpiece of the curb bit is limited to ten centimetres (10 cm). The upper cheek must not be longer than the lower cheek. If the curb has a sliding mouthpiece, the lever arm of the curb bit below the mouthpiece should not measure more than ten centimetres (10 cm) when the mouthpiece is at the uppermost position.



Maximum size of lever arm



Permitted Cheek Pieces (Snaffle and Curb) Images from Annex 11			
Example of Loose Ring:	Example of Eggbutt:	Example of D-Ring:	
Example of Upper Cheek:	Example of Full Cheeks:	Example of Hanging Cheek:	
Example of Fulmer cheek:			
Permitted Mouthpieces (Images from Anne	ex 11)		
Example of a single jointed mouthpiece	Example of a double jointed mouthpiece	Example of a double jointed mouthpiece	



Example of unjointed mouthpiece	Example of a barrel joint	Example of a ball joint
Example of double ball joint	Example of a centre piece with a roller	Port deviation measurements (snaffles and curbs)
		maximum 30mm
Permitted Curb Bits (images from Annex 1	1)	
Example of a Curb with straight cheeks	Example of a Curb with port and sliding mouthpiece (with rotating arms)	Example of a Curb with S cheeks
	Example of Curb Chain	Examples of Curb Chain Covers
Maximum 10cm	COMMISSION OF THE PARTY OF THE	
<del>©</del>		



Hanging cheeks	Dressage:  *This cheek piece is allowed for Events where a snaffle bridle is allowed	Dressage *
	Dressage rules art. 428.3.1.1 Para Dressage Rules art 8428.1.3.1.1	Para Dressage
Hanging cheek with cheek piece attached to the mouthpiece and a loose ring	The cheek is not as per those described and pictured in the rules so is not allowed.	Dressage
	Dressage rules art. 428.3.1.1 and Annex 11 Para Dressage Rules art 8428.1.3.1.1 and Annex 11	Para Dressage
Small cheeks	There are no maximum or minimum sizes for the length of cheeks for snaffles.  Dressage:  *This cheek piece is allowed for Events where a snaffle bridle is allowed  Dressage rules art. 428.3.1.1  Para Dressage Rules art 8428.1.3.1.1	Dressage*  Para Dressage



Variant of Eggbutt cheeks  Bit guards	Allowed as it has the same effect on the horse as a standard eggbutt cheek.  Dressage rules art. 428.3.1.1/3.2.1 Para Dressage Rules art 8428.1.3.1.1 / 1.3.2.1  Not allowed as gadget, these can hide signs of bleeding from the mouth.  Dressage rules: art. 428.5	Dressage  Para Dressage  Dressage  Para Dressage
"Golden wing" bits	Bit not permitted for Dressage as the "Golden wing" acts as bit guards and therefore, are considered as gadget  Dressage rules: art. 428.5	Dressage  Para Dressage



Bit with disc on sides	Dressage: not allowed as small discs on sides act as bit guards and therefore, are considered as gadget  Dressage rules: art. 428.5	Dressage  Para Dressage
Full cheek with extra rings	Not allowed as small discs on sides act as bit guards and therefore, are considered as gadget  Dressage rules: art. 428.5	Dressage  Para Dressage
Loose Ring with sleeve fitted around part of the ring	This is allowed as per the rules:  Dressage Rules art 428.3.1.1  Para Dressage Rules art 8428.1.3.1.1	Dressage Para Dressage
Hanging Cheek with rotating arms/mouthpiece	The Hanging cheek with rotating arm is not allowed as the cheek piece is different from the standard cheek piece included in Annex 11 of the Dressage and Para Dressage Rules. The rules do not allow for rotating mouthpieces.	$\mathbf{X}$



Curb with rotating arms/mouthpiece	Curbs with arms rotating around the mouthpiece are not allowed as the rotation allows the mouthpiece to rotate fully in the Horses mouth which is not allowed for in the Rules. The rules do not allow for rotating mouthpieces.	$\sum_{i=1}^{n}$
Curb with hinged arms	This is not as per the listed curb arms in the Rules.	Dressage Para Dressage
Curb with rotating arms	Curbs with arms rotating on their own axis is permitted by the rules.  Dressage Rules art 428.3.3.2 Para Dressage Rules art 8428.1.3.3.2	Dressage  Para Dressage



	I a	
Various cheek pieces	Only the permitted cheek pieces as shown in Annex 11 are allowed.  Dressage Rules, art. 428.3.1.1 / 3.2.1 Para Dressage Rules 8428.1.3.1.1 / 1.3.2.1	Para Dressage
Ball/barrel joint	Double jointed bits with barrel or ball joint as	Dressage
Barrel joint	Dressage rules art. 428.3.1.3/3.2.2 Para Dressage Rules art 8428.1.3.1.3 /1.3.2.2	Para Dressage
Center piece with a roller	Double jointed bits with roller as the centre link are allowed for all tests.	Dressage
	Dressage rules art. 428.3.1.3/3.2.2 Para Dressage Rules art 8428.1.3.1.3 /1.3.2.2	Para Dressage



Snaffle bits with a ported/tilted mouthpiece	A double jointed snaffle or snaffle with rotating mouthpiece may be shaped to allow tongue relief, permitted if the maximum height is 30mm from the lower part of the side of the tongue to the highest point of the deviation and must have a minimum width of	Dressage*
Port deviation measurements	30mm. The deviation may be forward but not downwards  Dressage rules art.428.3.1.4  Para Dressage rules art 8428.1.3.1.4	Para Dressage
Curb bits with a ported/tilted mouthpiece	Curb bit with a tilted mouthpiece are permitted if the maximum height of the deviation is 30 mm from the lower part of tongue side to the highest part of the deviations and must have a minimum width of 30mm. The deviation may be forward but not downwards  Dressage rules: art. 428.3.3.3  Para Dressage rules art 8428.1.3.3.3	<b>√</b>
Curb with downward height deviation    The state of the s	Bits permitted if the maximum height is 30mm from the lower part of the side of the tongue to the highest point of the deviation and must have a minimum width of 30mm. The height difference should not be downwards.  Dressage rules art.428.3.1.4 Para Dressage rules art 8428.1.3.3.3	Dressage  Para Dressage



Jointed, rotating mouthpiece on a curb	The rules do not allow for a jointed curb or a	Dressage
	Dressage Rules art 428.3.3 Para Dressage Rules art 8428.1.3.3	Para Dressage
Jointed mouthpiece with tilted centre piece	The centre link may be tilted in a different orientation from the mouthpiece but must have rounded edges.  Dressage rules: art. 428.3.1.3 Para Dressage rules art 8428.1.3.1.3	Dressage Para Dressage
Double jointed  The state of th	This bit is allowed, as corresponding of a double jointed mouthpieces, with rounded edges.  Dressage rules: art. 428.3.1.3 Para Dressage rules art 8428.1.3.1.3	Dressage  Para Dressage



Elliptical central joint	This bit is allowed, as corresponding of a double jointed mouthpieces, with rounded edges.  Dressage rules: art. 428.3.1.3  Para Dressage rules art 8428.1.3.1.3	Dressage  Para Dressage
Cable bits Cable double jointed mouthpiece  Cable Single Joint	Any single or double jointed cable bits are not allowed as they are not listed in the Rules of either Dressage or Para Dressage.	Para Dressage
Lock up joints	*This mouthpiece is allowed as a snaffle. Not permitted as a bridoon  Dressage rules: art. 428.3.2.3 Para Dressage rules art 8428.1.3.2.3	Dressage*  Para Dressage*
Abrupt thin joint	The central joint must be have rounded edges.  Dressage rules: art. 428.3.1.3  Para Dressage rules art 8428.1.3.1.3	Dressage  Para Dressage



Mouthpiece made from synthetic material	Bits must be made of metal, rigid plastic or a durable synthetic material.  Dressage rules: art. 428.3  Para Dressage rules art 8428.1.3	Dressage  Para Dressage
Leather mouthpiece	Bits must be made of metal, rigid plastic or a durable synthetic material.  Dressage rules: art. 428.3 Para Dressage rules art 8428.1.3	Dressage  Para Dressage
Bits with plate as centre link	Bits with control plate as centre piece are not allowed. If the bit is put incorrectly, the edge of the plate causes excess pressure on tongue.  The centre link must have rounded edges and be shaped so it is not a plate.  Dressage Rules art 428.3.1.3  Para Dressage Rules art 8428.1.3.1.3	Dressage Para Dressage



Clarification French Link / Dr. Bristol	French Link is allowed as it is similar to a standard double jointed central piece.	<b>Dressage</b> See left
0-0	Dr. Bristol is NOT allowed as it is similar to a control plate.	<b>Para Dressage</b> See left
553 French Link Eggbutt 555 Dr. Bristol Eggbutt	Dressage Rules art 428.3.1.3 Para Dressage Rules art 8428.1.3.1.3	
Mouthpiece with flat central plate	The centre link must have rounded edges.  Dressage Rules art 428.3.1.3  Para Dressage Rules art 8428.1.3.1.3	Dressage  Para Dressage
Rolling part on Mouthpiece	Bits with rolling parts on the mouthpiece are not allowed as rollers and moving pieces are only allowed on the central joint of a bit, the rest of the mouthpiece must have a "smooth surface"  Dressage Rules, art. 428.3 / 3.1.3  Para Dressage Rules 8428.1.3 / 1.3.1.3	Dressage  Para Dressage



Mouthpiece with holes	Bits must have a smooth surface.	Dressage
	Dressage Rules, art. 428.3 Para Dressage Rules 8428.1.3	Para Dressage
Wavy bits	Wavy bits are not allowed as bits must have a smooth surface.  Dressage Rules, art. 428.3 Para Dressage Rules 8428.1.3	Dressage Para Dressage
Multiple joints	Snaffles and Bridoons may have up to two joints. The mouthpiece must have a smooth surface.	Dressage
G-0-00G-0-0-0-0	Dressage Rules, art. 428.1 / 3.1.3 Para Dressage Rules 8428.1.3 / 1.3.1.3	Para Dressage



Tongue plate  Order  Or	Bit not allowed as the centre piece is a tongue plate and places mechanical restraint on the tongue  Dressage Rules art 428.3.1.3 / 3.2.2 Para Dressage Rules art 8428.1.3.1.3 / 1.3.2.2	e
WTP mouth piece	Bit not allowed as the centre piece has the effect of a tongue plate and places mechanical restraint on the tongue  Dressage Rules art 428.3.1.3 / 3.2.2 Para Dressage Rules art 8428.1.3.1.3 / 1.3.2.2	e
Ring bit	Bits must not place mechanical restraint upon the tongue  Dressage Rules art 428.3.1.3 / 3.2.2 Para Dressage Rules art 8428.1.3.1.3 / 1.3.2.2  Dressage Rules art 428.3.1.3 / 3.2.2	è



	Bits must not place mechanical restraint upon the tongue  Dressage Rules art 428.3.1.3 / 3.2.2 Para Dressage Rules art 8428.1.3.1.3 / 1.3.2.2	Dressage  Para Dressage
Additions to bit	Bits may only be covered with rubber or latex.  Dressage Rules art 428.3 Para Dressage Rules art 8428.1.3	Dressage  Para Dressage
Bit Tape to cover the mouthpiece (latex or rubber)	Bits may be covered with rubber or latex.  Dressage Rules art 428.3  Para Dressage Rules art 8428.1.3	Dressage  Para Dressage



Bit Tape to create a bit guard	Not allowed as acts as a bit guard.	Dressage
	Dressage rules: art. 428.5	Para Dressage
Curb chain clasp	Curb chain hooks can be fixed or not fixed.	Dressage
	Dressage rules art. 428.3.3.4 Para Dressage Rules art 8428.1.3.3.4	Para Dressage
Equismart control	Not allowed as considered as gadget  Dressage Rules, art. 428.5 Para Dressage Rules 8428.1.2.6	Dressage Para Dressage



## Gags







Not allowed as considered as gadget, and is not a permitted cheek piece

Dressage Rules, art. 428.5 Para Dressage Rules 8428.1.2.6

### Dressage



Para Dressage





ar Hoods	Ear hoods are permitted for all Events and may	Dressage
	also provide noise reduction. However, ear hoods must not cover the horse's eyes and ear plugs are not permitted, with the exception of	
	Horse Inspections and prize-giving ceremonies.  The ear hoods should be discreet in colour and	Para Dressage
	design. Ear hoods may not be attached to the noseband.	<b>√</b>
	Dressage Rules art 428.6.2 Para Dressage Rules art 8428.1.4.2	
tached Ear Hoods	Ear hoods may not be attached to the noseband.	Dressage
	Dressage Rules art 428.6.2 Para Dressage Rules art 8428.1.4.2	Para Dressage



Ear plugs	*Dressage: Ear plugs are allowed only at Prize giving and Horse Inspections  *Para Dressage: Ear plugs are allowed only at Prize Giving  Dressage Rules art 428.6.3  Para Dressage Rules art 8428.1.4.3	
Tight fitting head cover	Not allowed as considered as gadget.	Dressage
	Dressage Rules, art. 428.5 Para Dressage Rules 8428.1.2.6	Para Dressage
Fly Mask	Fly masks are forbidden in the training and competition arena. Also ear hoods must not cover the horse's eyes  Dressage rules art 428.7 Para Dressage rules 8428.1.4.2	



Fly mask on the nose

Fly masks are forbidden in the training and competition arena

Dressage

Para Dressage

Para Dressage



Saddle and Stirrups		
Dressage Saddle		
Boot attached to stirrups with hooks	The foot must not be attached to the stirrup  Dressage Rules art 428.1.1  Para Dressage Rules art 8428.1.1.2	Dressage  Para Dressage
Magnetic stirrup  Magnet inserted in the foot pad of the stirrup	Dressage: The foot must in no way be attached to the stirrups  Para Dressage: magnetic stirrups are a standard compensating aid  Dressage Rules art 428.1.1  Para Dressage Rules art 8429.2.6.3	Dressage  Para Dressage



K'Vall Stirrups  Etnivière arrière avant	Dressage: K'Vall stirrups are not allowed as the foot must not be enclosed  Para Dressage: Foot may only be enclosed at the front, this stirrup gives support to the back too so is not allowed.  Dressage Rules art 428.1.1  Para Dressage Rules art 8428.2.6.4	X
Enclosed Stirrups	Dressage: the foot must not be enclosed  Para Dressage: Stirrups may be enclosed at the front  Dressage Rules art 428.1.1  Para Dressage Rules art 8428.2.6.4	Dressage  Para Dressage
Safety Stirrups with open branch on the outside	Safety stirrups with open branches are allowed.  Dressage Rules art 428.1.1 Para Dressage Rules art 8428.1.1.2	Dressage  Para Dressage



Magnetic safety stirrup	Dressage: The foot must in no way be attached	Dressage
	to the stirrups  Para Dressage: Magnetic stirrups are a standard compensating aid  Dressage Rules art 428.1.1  Para Dressage Rules art 8429.2.6.3	Para Dressage
Velcro stirrups	The foot must not be attached to the stirrup  Dressage Rules art 428.1.1  Para Dressage Rules art 8428.1.1.2	Dressage Para Dressage



## **Spurs** Dressage Rules art 427.4 Spurs are compulsory except for CDIP and CDICh, in Children and Pony competitions spurs are optional but if used, only blunt metal spurs no longer than 3.5cm are allowed. Para Dressage Rules art 8427.7 Spurs are optional **Rowel Spurs with blunt tines** Dressage Rowel spurs must be blunt/smooth. Blunt tynes are allowed. Dressage Rules art 427.4 Para Dressage Para Dressage Rules art 8427.7 Rowels with sharp tines Rowel spurs must be blunt/smooth. Sharp tynes Dressage are not allowed. Dressage Rules art 427.4 Para Dressage Para Dressage Rules art 8427.7 Spurs with Rowels Rowel spurs must be blunt/smooth Dressage Dressage Rules art 427.4 Para Dressage Rules art 8427.7 Para Dressage



Spurs with horizontal rowels	Rowel spurs must be blunt/smooth and free to	Dressage
	rotate	<b>*</b>
	Dressage Rules art 427.4	Para Dressage
	Para Dressage Rules art 8427.7	<b>√</b>
Spur with metal knobs		Dressage
	Dressage Rules art 427.4 Para Dressage Rules art 8427.7	<b>*</b>
		Para Dressage
		<b>V</b>
Spur with plastic knob		Dressage
	Dressage Rules art 427.4 Para Dressage Rules art 8427.7	<b>*</b>
	Tara Bressage Raies art 6427.7	Para Dressage
		<b>√</b>
Spurs with flat disk	Rowel spurs must be blunt/smooth and free to rotate	Dressage
CO.	Totale	
2	Dressage Rules art 427.4 Para Dressage Rules art 8427.7	Para Dressage
26	rara bressage Rules art 0427.7	
Swan Neck Spur	The shank must be either curved or straight	Dressage
	pointing directly back from the centre of the spur	<b>₹</b>
	Dressage Rules art 427.4 Para Dressage Rules art 8427.7	Para Dressage
		$\checkmark$



Spurs with extension at the back	dar	Spurs must be made of metal  Dressage Rules art 427.4  Para Dressage Rules art 8427.7	Dressage Para Dressage
Dummy Spurs		Dummy spurs with no shank are allowed  Dressage Rules art 427.4  Para Dressage Rules art 8427.7	Dressage  Para Dressage



# Other Hoof boots Hoof boots are not allowed in Dressage or Para Dressage Dressage. Nothing must cover the horses legs or feet. Para Dressage Body bandage (spur pad/protection) Dressage Not allowed as considered a gadget Dressage Rules art 428.5 Para Dressage



Not allowed as considered a gadget

Dressage

Para Dressage

Para Dressage